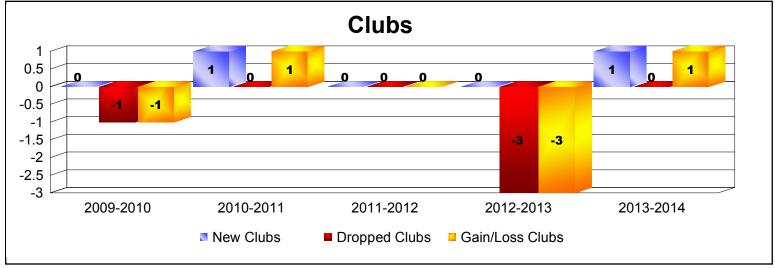
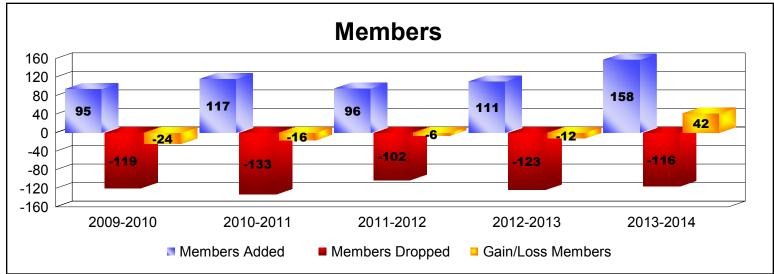
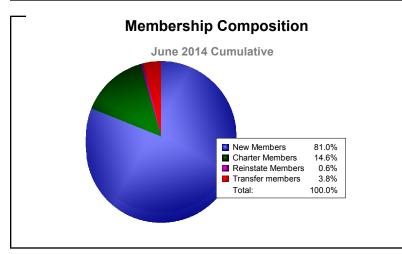
District 101 S

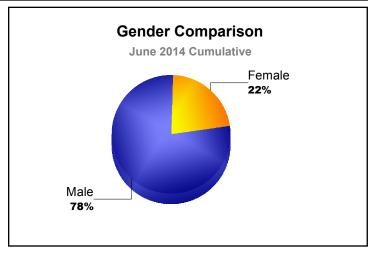
As of June 2014 Cumulative

Year	New Clubs	Dropped Clubs	Gain/ Loss Clubs	New Members	Charter Members	Reinstate Members	Transfer Members	Total Member Added	Total Members Dropped	Gain/ Loss Members
2009-2010	0	-1	-1	74	0	0	21	95	-119	-24
2010-2011	1	0	1	81	26	0	10	117	-133	-16
2011-2012	0	0	0	90	0	3	3	96	-102	-6
2012-2013	0	-3	-3	87	0	5	19	111	-123	-12
2013-2014	1	0	1	128	23	1	6	158	-116	42
Average	0	-1	0	92	10	2	12	115	-119	-3









MBR0065 Page 1 of 1 9/2/2014 12:29:22PM